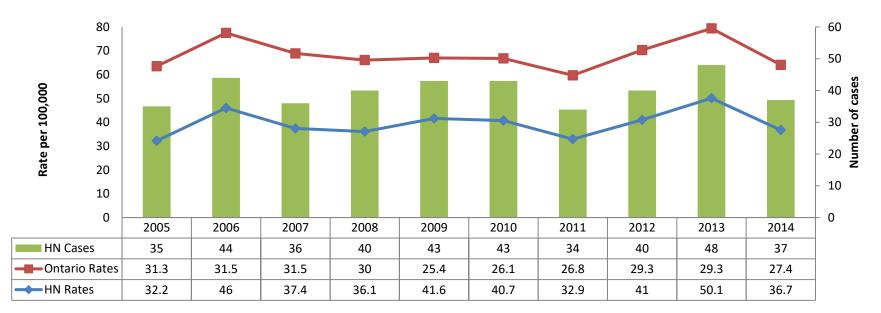


Incidence of Infectious Diseases – Statistics in Haldimand and Norfolk

Between 2005 and 2014, the average number of Campylobacter Enteritis cases per year was 40, in Haldimand and Norfolk.

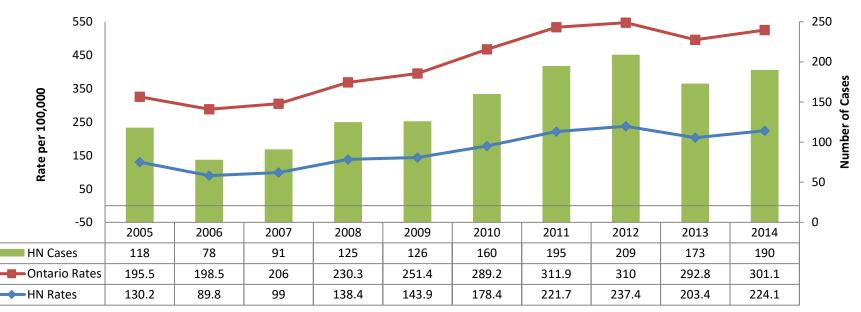
Incidence of Campylobacter Enteritis, Age Standardized Rate, Haldimand and Norfolk, 2005-2014





- Between 2005 and 2014, the average number of Chlamydia cases per year was 147, in Haldimand and Norfolk.
- In 2014, the rate of Chlamydia was significantly lower in Haldimand and Norfolk compared to Ontario.

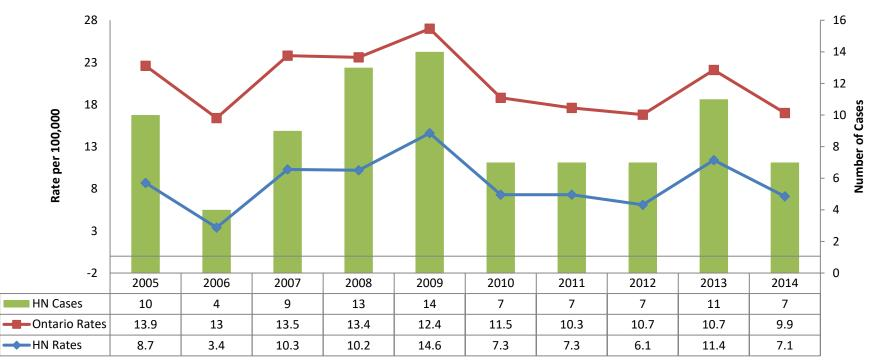
Incidence of Chlamydia, Age Standardized Rate, Haldimand and Norfolk, 2005-2014





Setween 2005 and 2014, the average number of cases of Giardiasis per year was 9, in Haldimand and Norfolk.

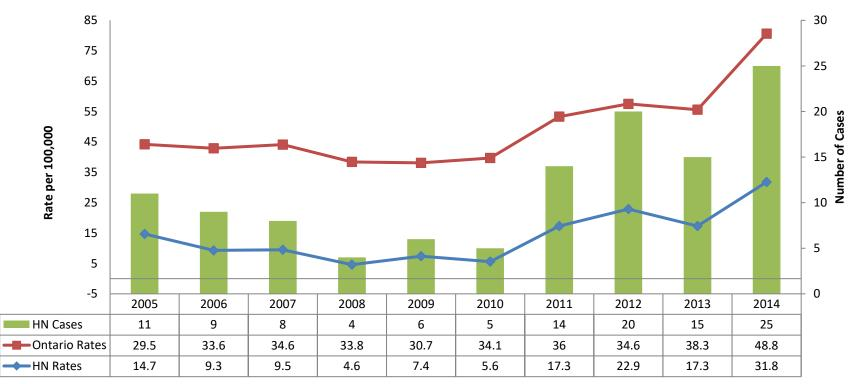






- Between 2005 and 2014, the average number of cases of Gonorrhea per year was 12, in Haldimand and Norfolk.
- ✤ In 2014, the rate of Gonorrhea in Haldimand and Norfolk was significantly lower than Ontario.

Number of Cases, Incidence of Gonorrhea, Age Standardized Rate, Haldimand and Norfolk, 2005-2014





• Between 2005 and 2014, the average number of cases of Influenza per year was 12, in Haldimand and Norfolk.



Incidence of Influenza, Age Standardized Rate, Haldimand and Norfolk, 2005-2014

Source: Reportable Burdensome Infectious Disease Incidence Snapshot – Public Health Ontario, 2016.



Between 2005 and 2014, the average number of cases of Invasive Group A Streptococcal Disease per year was 4, in Haldimand and Norfolk.

Incidence of Invasive Group A Streptococcal Disease, Age Standardized Rate, Haldimand and Norfolk, 2005-2014

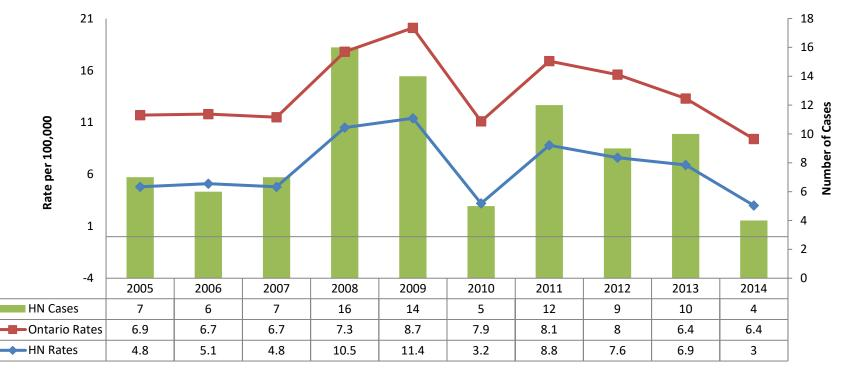


Source: Reportable Burdensome Infectious Disease Incidence Snapshot – Public Health Ontario, 2016.



Between 2005 and 2014, the average number of cases of Invasive Pneumococcal Disease per year was 9, in Haldimand and Norfolk.

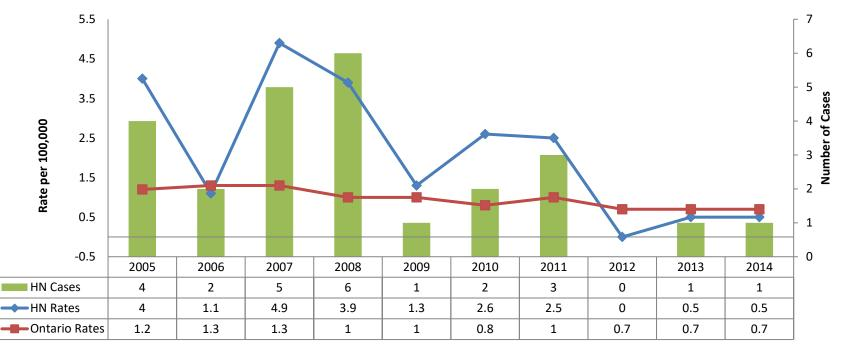
Incidence of Invasive Pneumococcal Disease, Age Standardized Rate, Haldimand and Norfolk, 2005-2014





Setween 2005 and 2014, the average number of cases of Hepatitis B (Acute) per year was 3, in Haldimand and Norfolk.

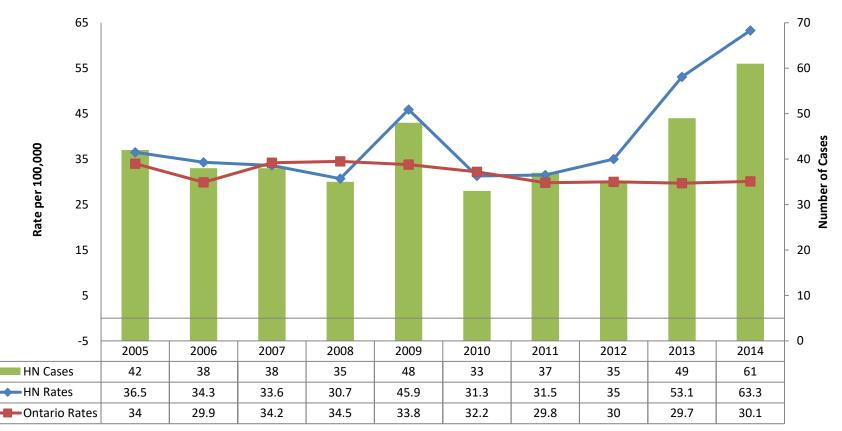
Incidence of Hepatitis B (Acute), Age Standardized Rate, Haldimand and Norfolk, 2005-2014





- Between 2005 and 2014, the average number of cases of Hepatitis C per year was 42, in Haldimand and Norfolk.
- In 2014, the rate of Hepatitis C was significantly higher in Haldimand and Norfolk compared to Ontario.

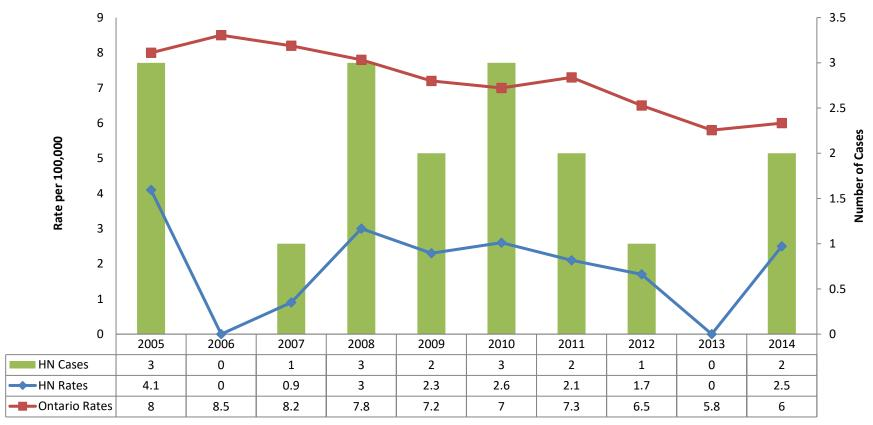
Incidence of Hepatitis C, Age Standardized Rate, Haldimand and Norfolk, 2005-2014



Source: Reportable Burdensome Infectious Disease Incidence Snapshot – Public Health Ontario, 2016.



Between 2005 and 2014, the average number of cases of HIV per year was 2, was Haldimand and Norfolk.

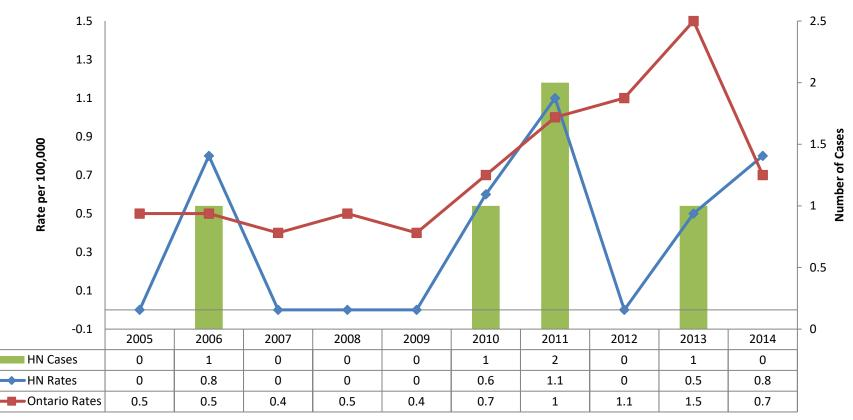






Between 2005 and 2014, the average number of cases of Legionellosis was 1, in Haldimand and Norfolk.

Incidence of Legionellosis, Age Standardized Rate, Haldimand and Norfolk, 2005-2014



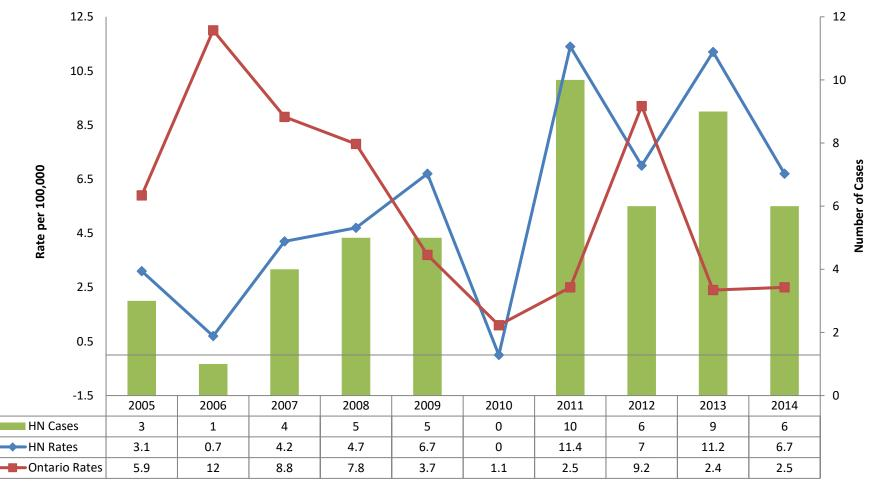
Source: Reportable Burdensome Infectious Disease Incidence Snapshot – Public Health Ontario, 2016.



- Between 2005 and 2014, the average number of cases of Pertussis was 5. However, there were no Pertussis cases reported in 2010, in Haldimand and Norfolk.
- From 2005 to 2014 there were two peaks noted in 2011 (n=10) and 2013 (n=9)

Incidence of Pertussis, Age Standardized Rate, Haldimand and Norfolk, 2005-2014





Source: Reportable Burdensome Infectious Disease Incidence Snapshot – Public Health Ontario, 2016.

Setween 2005 and 2014, the average number of cases of Salmonellosis was 28, in Haldimand and Norfolk.

Incidence of Salmonellosis, Age Standardized Rate, Haldimand and Norfolk, 2005-2014

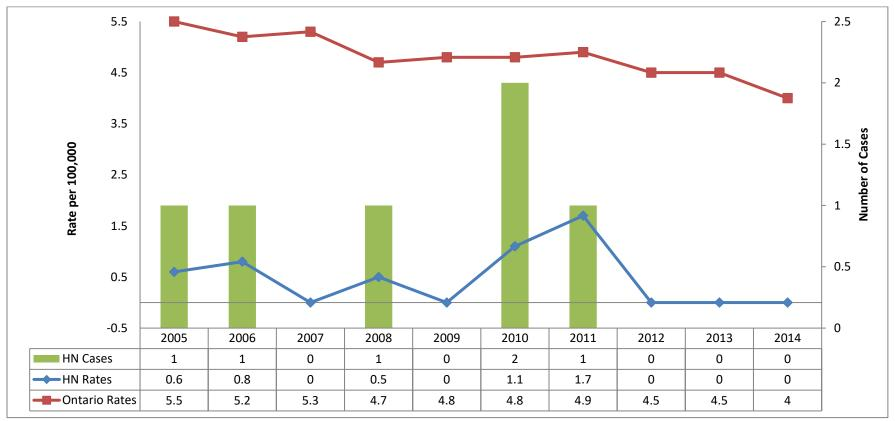




Source: Reportable Burdensome Infectious Disease Incidence Snapshot – Public Health Ontario, 2016.

Between 2005 and 2014, the average number of cases of Tuberculosis was 1, in Haldimand and Norfolk.

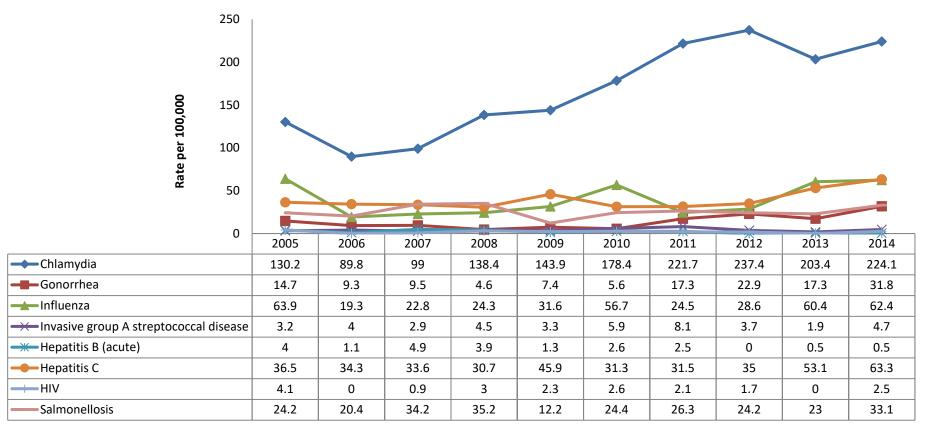




Incidence of Tuberculosis, Age Standardized Rate, Haldimand and Norfolk, 2005-2014



Incidence of All Increasing Infectious Diseases, Age Standardized Rate, Haldimand and Norfolk, 2005-2014



Source: Reportable Burdensome Infectious Disease Incidence Snapshot – Public Health Ontario, 2016.

For further information please contact <u>qpap@haldimand-norfolk.org</u> or 519-426-6170 Ext. 3305.